

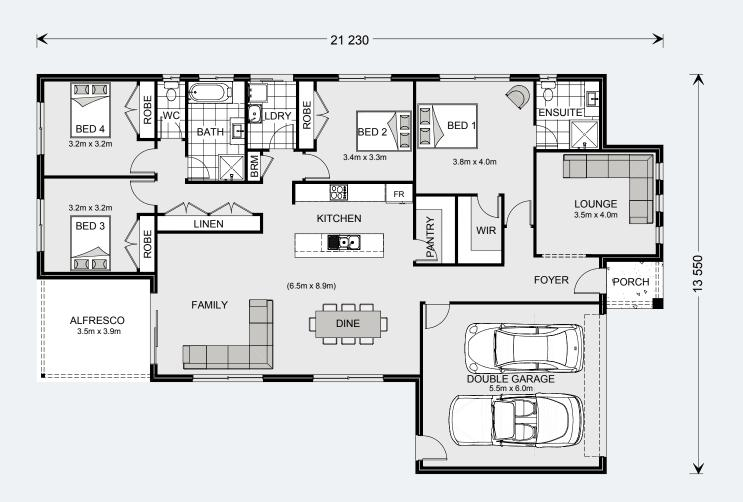
Woodridge



Floor Area

Total	232.2 m ²
Porch	3.1 m²
Alfresco	13.4 m²
Garage	36.6 m²
Living	179.1 m²

232 Classic Floorplan

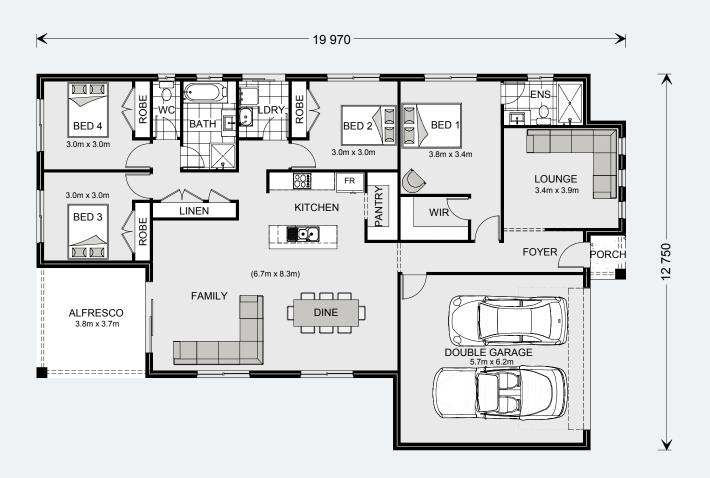




Floor Area

Total	216.1 m ²
Porch	1.8 m²
Alfresco	13.8 m²
Garage	38.9 m²
Living	161.6 m²

216 Classic Floorplan

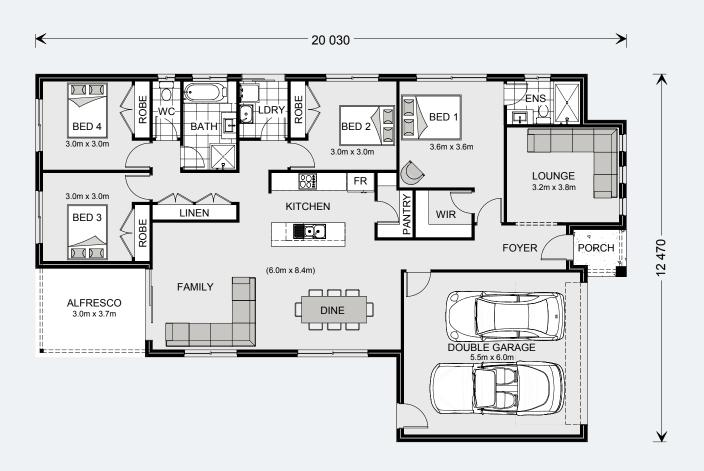




Floor Area

Total	205.1 m ²
Portico	2.7 m²
Alfresco	11.2 m²
Garage	36.6 m²
Living	154.6 m²

205 Classic Floorplan

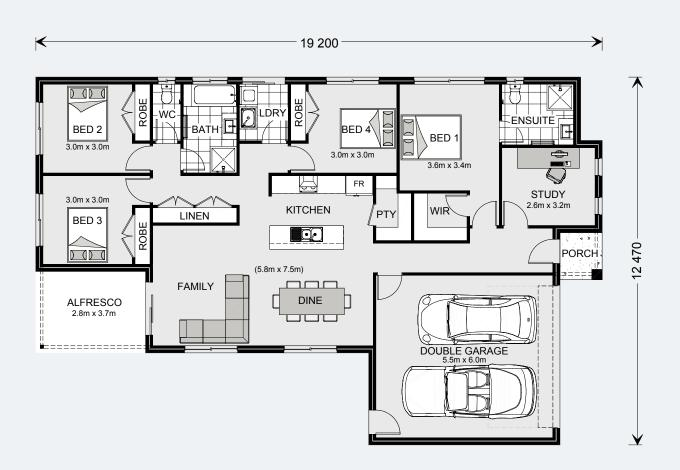




Floor Area

Total	194.6 m²
Porch	2.3 m²
Alfresco	10.3 m²
Garage	36.6 m²
Living	145.4 m²

195 Classic Floorplan

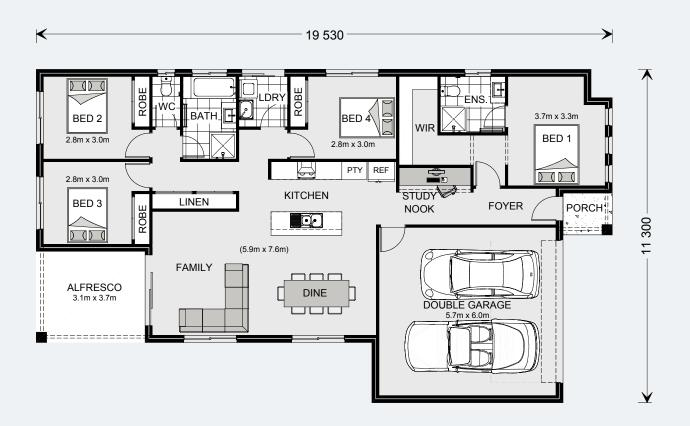




Floor Area

Total	187.2 m²
Porch	2.4 m²
Alfresco	11.4 m²
Garage	37.5 m²
Living	135.9 m²

187 Classic Floorplan



The Woodridge Express design offers individually crafted facades that will inspire you by providing a choice of homes that reflect your personal lifestyle and preferences.

A spacious, open-plan living area is at the heart of this functional family home. The alfresco, family and dining areas are conveniently positioned to ensure you will be entertaining all year round.

Prepare meals in the stylish central kitchen and entertain family and guests, watch a family movie or escape to the covered alfresco to relax and unwind.

Four spacious bedrooms are well separated to provide peace and privacy throughout. Towards the front of the home is the large master bedroom positioned for ultimate privacy behind a separate lounge, media or study at the front and includes a walk-in robe and stylish ensuite.

A huge private outdoor space behind the garage will bring your backyard to life.

Allow yourself to imagine the lifestyle you've always wanted; in the home you deserve!



BEDROOM



KITCHEN



BEACH



CLASSIC



EXECUTIVE



HAMPTONS



MANOR



RESORT



TRADITIONAL



URBAN

