

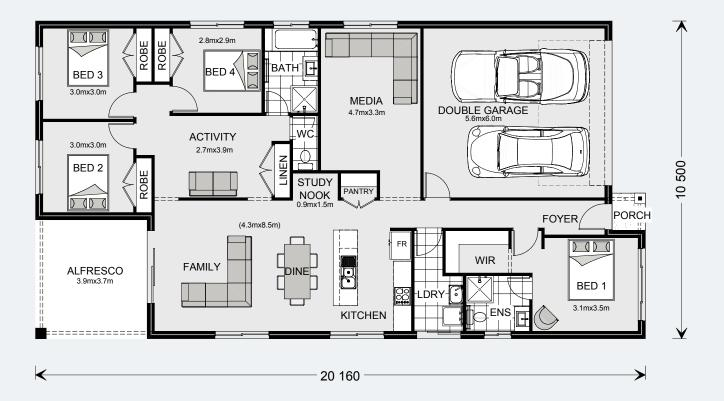
Pacific



Floor Area

Total	205.4 m ²
Porch	1.4 m²
Alfresco	14.5 m²
Garage	36.4 m²
Living	153.1 m²

205 Classic Floorplan

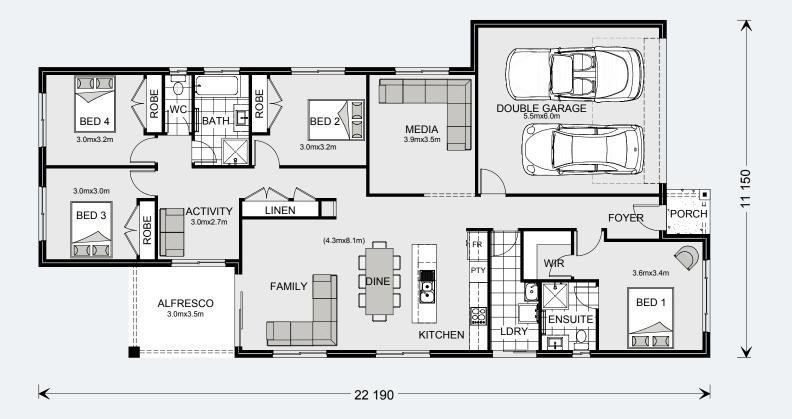




Floor Area

Total	208.2 m ²
Porch	2.1 m²
Alfresco	10.5 m²
Garage	36.1 m²
Living	159.5 m²

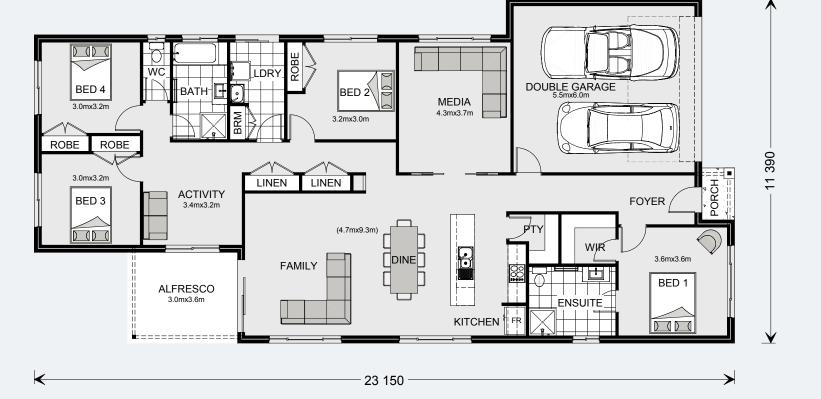
208 Classic Floorplan



Floor Area

Total	229.6 m ²
Porch	1.9 m²
Alfresco	10.9 m²
Garage	36.1 m²
Living	180.7 m²

230 Classic Floorplan





Floor Area

Total	250.0 m ²
Porch	1.7 m²
Alfresco	23.4 m²
Garage	36.1 m²
Living	188.8 m²

250 Classic Floorplan



WC

BED 4

LDRY

The Pacific Express design offers individually crafted facades that will inspire you by providing a choice of homes that reflect your personal lifestyle and preferences.

Allow yourself to imagine the lifestyle you've always wanted; in the home you deserve!

One of our most space-efficient home designs, the Pacific Express features a clever floorplan that makes the most of family life.

A welcoming foyer opens onto the private master bedroom with stylish ensuite and walk-in robe. As you walk down the hall, you'll pass a large media room before entering the heart of the home — a spacious, open-plan living space comprising kitchen with breakfast bar that flows naturally to the dining and family room before opening onto the outdoor alfresco area. Three remaining bedrooms share a stylish bathroom and central activity room.

breakfast bar that flows naturally to the dining and family room before opening onto the outdoor alfresco area. Three remaining bedrooms share a stylish bathroom and central activity room.

Taking inspiration from the simple pleasures in life, the Pacific Express lets you easily enjoy life just the way it should be lived.

Images in this brochure may depict landscaping, fences and upgraded fictures, features of mishes which are not included. For availability and princip of these items please discuss with your new home consultant.

MASTER BEDROOM



KITCHEN



URBAN



EXECUTIVE



BEACH



CLASSIC



BAROSSA



RESORT



METRO



TRADITIONAL

